
COLORADO RIVER BASIN UPDATE AND STATUS

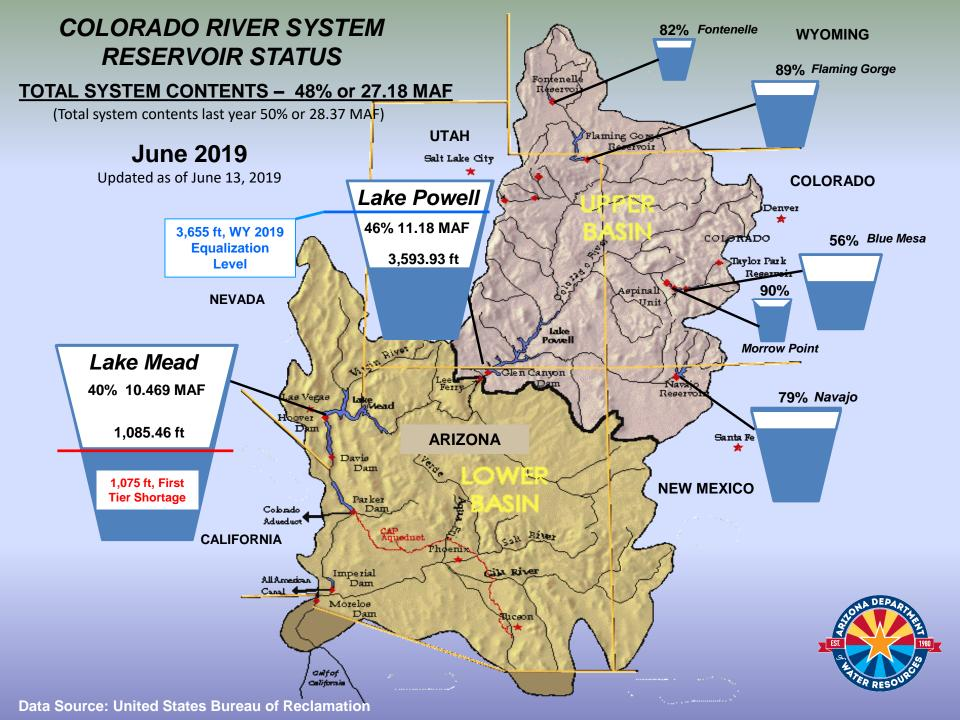
Presented to

Arizona Water Banking Authority June 19, 2019

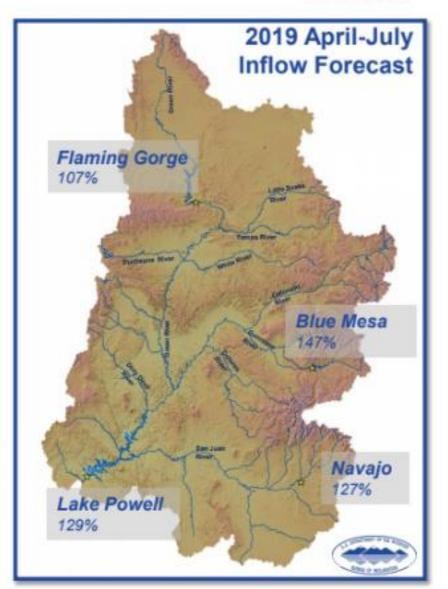








CBRFC Unregulated Inflow Forecast Dated June 14, 2019



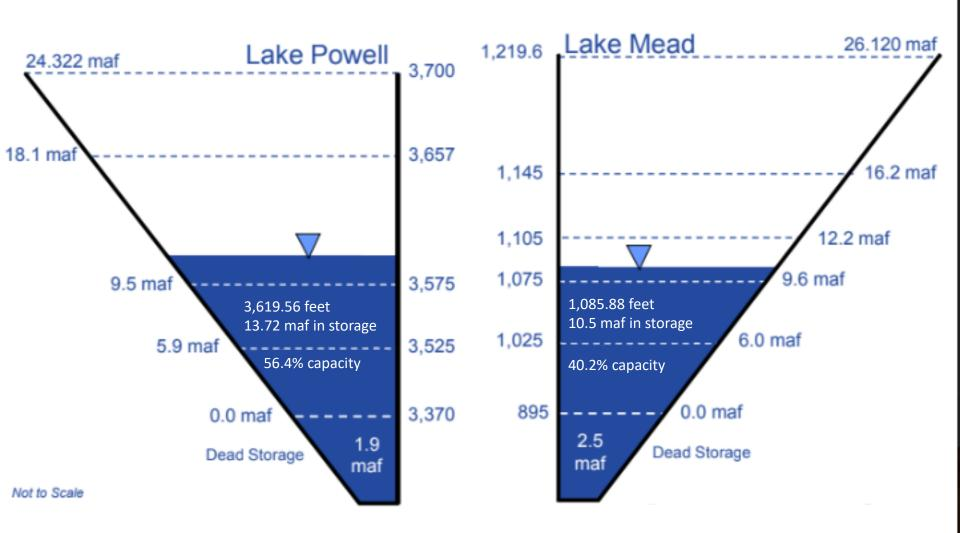
Powell Unregulated Inflow Forecast		
Month/Period	Inflow (kaf)	Percent of Average
Apr 2019 (Observed)	1,244	118
May 2019	2,500	107
Jun 2019	4,400	165
Jul 2019	2,150	197
2019 Apr-Jul	10,303	144
WY 2019	13,488	125



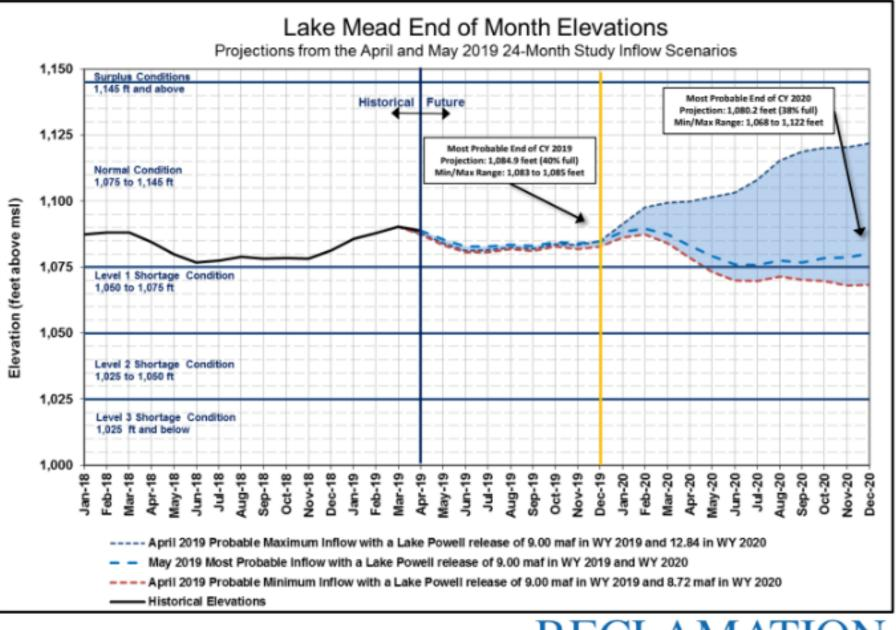
End of Calendar Year 2019 Projections

June 2019 24-Month Study Most Probable Inflow Scenario¹

Based on a Lake Powell release of 9.00 maf in WY 2019 & WY 2020



WY 2019 unregulated inflow into Lake Powell is based on the CBRFC forecast dated 6/14/19.





Colorado Basin River Forecast Center Lake Powell 104 Group 30 187 Created 06/14.22:09 G MT 06/14/2019 Percent Median: 936% (5.0 / 0.5) 28 171 Snow Water Equivalent (in) NOAA/CBRFC, 2019 Percent Seasonal Median: 31% (5.0 / 16.1) 25 156 3 Day Melt Rate: -0.4 in/day 22 140 20 124 18 109 15 93 12 78 10 62 8 47 5 31 2 16 Future 0 11-30 10-31 12-31 01-30 03-01 04-01 05-01 05-31 07-01 07-31 08-30 09-30

